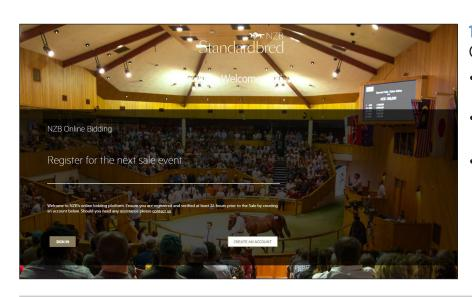


# Online Bidding Platform A Guide

With the upgrade to ultra-fast fibre at Karaka and developments in technology, we can now offer online bidding services for all registered buyers who are unable to physically attend our auctions.

Visit bidonline.nzb.co.nz and ensure you are registered and verified 24 hours prior to the Sale. Follow the steps to register, sign in and bid. Should you require any assistance, contact support@nzb.co.nz or call +64 9 298 0055.

# **STEP 1 - REGISTER**



### 1.1 REGISTERING

Create an online bidding account

Visit:

### standardbred.bidonline.nzb.co.nz.

- We recommend using Google Chrome as your browser.
- Click 'CREATE AN ACCOUNT'.



### 1.4 REGISTERING

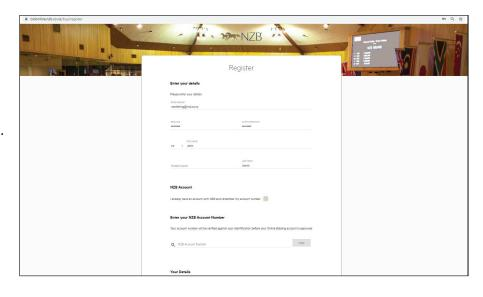
Upload photo identification

- If you are registering for NZB's online bidding platform for the first time, in order to be approved for bidding you will need to upload photo identification such as a passport or drivers license, even if you already have an NZB account.
- Click 'UPLOAD FILE'.
- Make sure the identification image is in JPEG format.
- If your photo identification upload was successful, you will be notified by a green tick.

### 1.2 REGISTERING

Personal detail requirements

- Enter your personal details including the email address you would like to use to sign up with, as well as your first and last name.
- You will also be asked to create an online bidding account password.
- If you already have an account with NZB, you will be asked to enter your account number.



### 1.3 REGISTERING

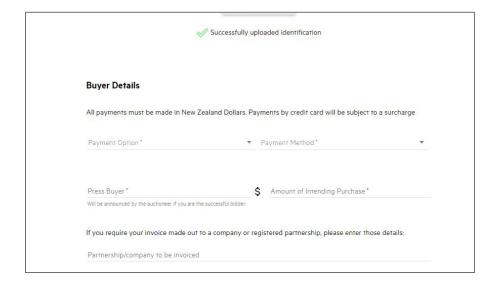
New NZB customers

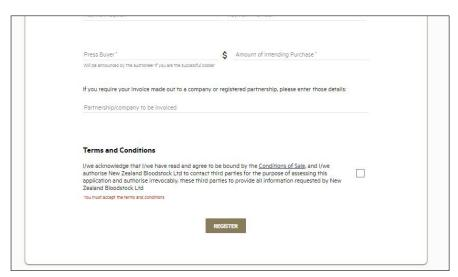
- If you are a new customer and do not have an NZB account number. we will need to collect some more information from you such as your phone number, DOB and physical address.
- Continue to fill out the necessary fields to complete your registration.

### 1.5 REGISTERING

Buyer detail requirements

- Enter your buyer details that you would like to purchase with.
- This includes your preferred payment option and payment method e.g. 'PAY ON THE DAY' and 'CREDIT CARD'.
- You must provide a 'PRESS BUYER' name.
- We also ask that you provide the full \$ amount that you intend to purchase.



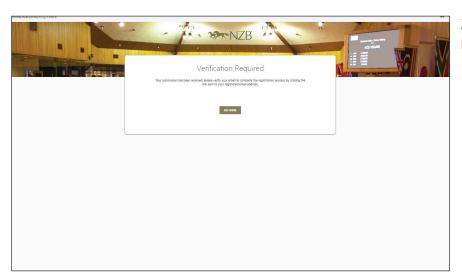


### 1.6 REGISTERING

Terms and conditions

- You must accept NZB's online bidding platform terms and conditions in order to complete your registration.
- Click on the gold 'REGISTER BUTTON' when you have filled out all of the details.

# **STEP 2 - VERIFICATION**



### 2.1 VERIFICATION

Email verification required

- Once you have entered all of your registration details, you will be asked to verify your email address.
- An email will be sent to the inbox you used to register with within a few minutes.
- You **must** verify your email address in order to complete your registration.



### 2.4 VERIFICATION

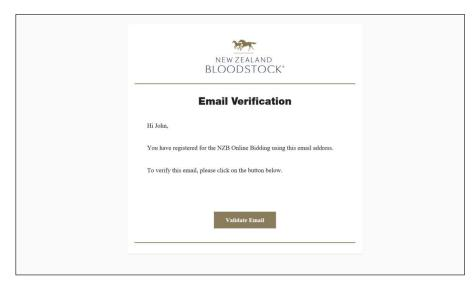
Thank you for registering

 Once you have verified your email and signed in to your online bidding account, you will not be able to bid until you have gained approval from NZB.

### 2.2 VERIFICATION

Email verification acceptance

- Open the verification email that was sent to your inbox.
- Click on the gold 'VALIDATE EMAIL' button to verify your email address.
- If you didn't recieve a verification email within a few munites, check your spam email folder.
- If you still have not received an email contact support@nzb.co.nz

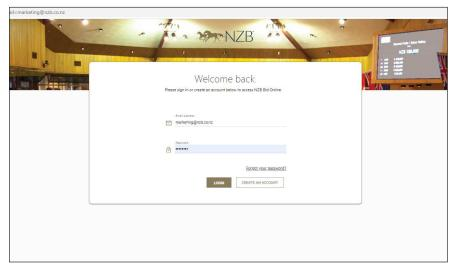


### 2.5 VERIFICATION

Approved for bidding

- Once NZB has approved your buyer registration, you will be notificed via an email which will be sent to the email address you used to sign up with.
- Please note that NZB approval will only be conducted during New Zealand business hours and may take up to 12 hours to complete.





### 2.3 VERIFICATION

Welcome back

- Once you have verified your email address, you will be prompted to sign back in to NZB's online bidding platform using the email address and password you initially registered with.
- Click on the gold 'LOGIN' button after you have entered these details.

In order to bid online at NZB Standardbred's National Yearling Sale you must ensure you are fully registered for bidding 24 hours prior to the Sale.

All information about NZB Standardbred's National Yearling Sale lots and the online catalogue is still available on **nzbstandardbred.co.nz.** 

If you wish to view any of the lot pedigrees, parade videos, or other documentation we recommend you have the NZB Standardbred website open in a separate browser tab or window, as this media is not available on the online bidding platform.

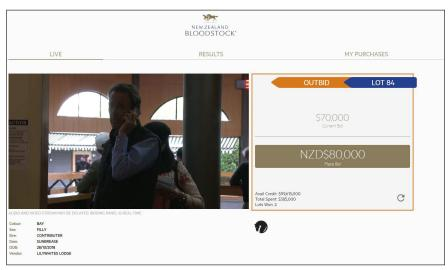
# **STEP 3 - BIDDING**



### 3.1 BIDDING

### Explore

- Once you have been approved by NZB, you can explore NZB's online bidding menu using the three tabs located at the top of the page.
- Watch and bid on the Live NZB Sale (left tab).
- View live results (middle tab).
- View your completed purchases (right tab).



### 3.4 BIDDING

## Underbidder

 If you were the lead bidder but have been outbid by someone else, then you will be notified by an orange 'OUTBID' tag that will appear above your current bid beside the Lot number.

### 3.2 BIDDING

Watch and bid instantaneously

- Open the Live tab located on the top left section of the menu.
- To bid on the current Lot, click the gold 'PLACE BID' button.
- Your available credit is displayed on the right hand side of the screen below the gold 'PLACE BID' button.
- You can also view your total amount spent and number of Lots purchased.




### 3.5 BIDDING

Winning purchase

- Congratulations, you have been successful in securing your Ready to Run Sale purchase.
- You will be notified on the right hand side of the screen via a "WINNER' message if you have won your chosen Lot.

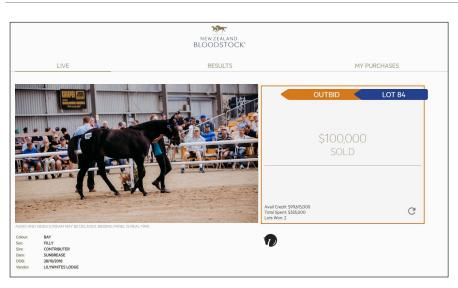




### 3.3 BIDDING

Lead bidder

 If you're the leading bidder, a green 'WINNING' tag will appear above your current bid beside the Lot number.



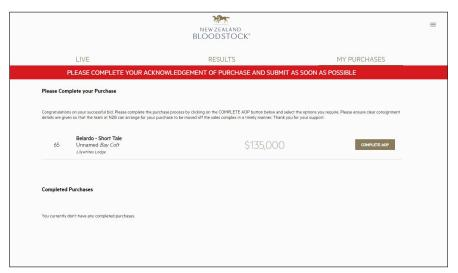
### 3.6 BIDDING

Unsuccessful purchase

 If you're unsuccessful with your Ready to Run Sale purchase, you will be notified via the orange 'OUTBID' tag and a 'SOLD' message on the right hand side of the screen.



# **STEP 4 - COMPLETING A PURCHASE**



### 4.1 COMPLETING A PURCHASE

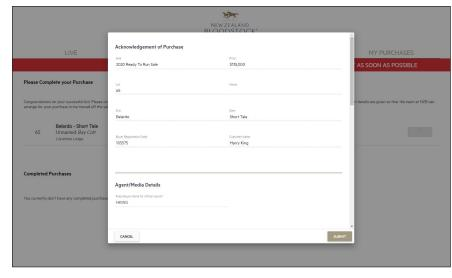
My purchases

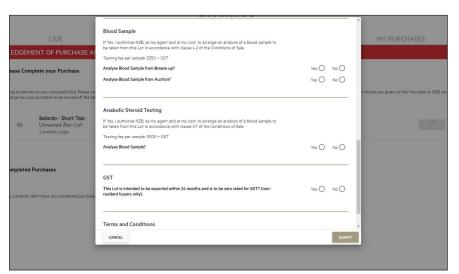
- Congratulations, once you have made a winning bid, you will be prompted to click the red AOP banner located at the top of the page below the menu.
- Alternatively, you can click on the 'MY PURCHASES' menu tab on the right hand side and complete the Acknowledgement of Purchase form from there.

# **4.2 COMPLETING A PURCHASE**

Complete your AOP form

- You **must** complete an Acknowledgement of Purchase form in order to secure your Lot.
- To complete the form, click the gold 'COMPLETE AOP' button.
- Continue to fill out the necessary fields to complete your Acknowledgement of Purchase form.



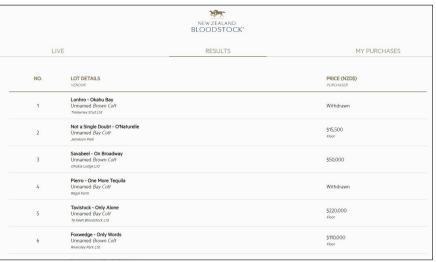


# 4.3 COMPLETING A PURCHASE

Submit your AOP form

- vour purchase.
- Once you have completed your form, click on the gold 'SUBMIT'
- through NZB's online portal.

# **STEP 5 - RESULTS**



### **5.1 RESULTS**

Check NZB Standardbred's National Yearling Sale results

- Here you can view all of NZB Standardbred's Live National Yearling Sale Series results
- which are located in the middle tab of the top menu.

Contact support@nzb.co.nz or call +64 298 0055 for any assistance your online bidding experience.

**G1 SUCCESS IN AUSTRALIA** 

During the 2019-20 season, kiwi horses

claimed 51% of all eligible Group One races in Australia (both gaits).



STAKES RACES

In total 182 of the eligible 327 Stakes races in Australasia last season were won by horses bred in New Zealand.

**UNRIVALLED IN VICTORIA** In Victoria N7 standardbreds claimed an impressive 63% of all Group One eligible features.

Six of the last eight runnings of the

horses including 2020 winner King

of Swing (NZ) (Rocknroll Hanover).

\$1 million Miracle Mile Pace have

been won by New Zealand-bred

### **LEADING SOURCE**

Last season, New Zealand was the leading source of eligible Group One winners in Western Australia, Victoria and Queensland (both gaits).



www.nzbstandardbred.co.nz



You must accept NZB's AOP terms

and conditions in order to complete

button to complete your AOP form.

 Congratulations on completing your first Ready to Run purchase